

100W LED Gas Station Canopy Light





Features

- · Lumileds LED, high luminous efficiency and long working life.
- High efficiency LED Driver, the wide range input voltage AC100-277V.
- Die Cast aluminium cooling design, high quality
- Excellent Optics design, greatly improve the
- light utilization and evenness.

Product Applications

WISDOM LED Gas Station Canopy Light series can be widely used in outdoor lighting(Wet location), Excellent for Museums, Art Galleries, Underground parking lot, Buildings, Industrial areas, Residential areas, Schools and etc, and many more applications.



















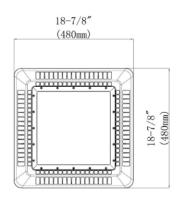


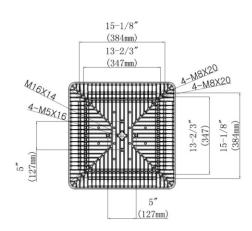
Specifications

Unit:inch(mm)

Structure Features

- Shell materials: Aluminum & Glass.
- Finish: Dark Bronze/White
- Net weight: 8.5Kg (18.7lbs)
- Product Size:480mm*480mm*40mm
- Carton Size:725mm*550mm*140mm

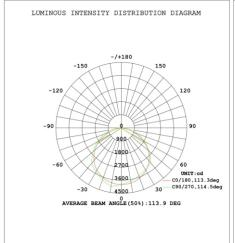


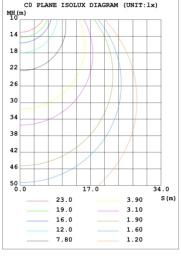



Technical Parameters

WSD-GSL10W27-XXK							
			1120				
Power	100W	Lighting Angle	113°				
Input Voltage	AC100-277V	LED Brightness Decay	<5%/6000 hrs				
PF	>0.95	Working Life	>50000 hrs				
Driver Efficiency	>90%	Working Temperature	-30 - +45℃				
Luminous Flux	11500 Lm	Storage Temperature	-40 -+80°C				
Color Temperature	4000K/5000K	Protection Level	Wet Location/IP65				
CRI	Ra>80	Cable	Input Connect, No cable				
Optional dimming function	1-10Vdc						

Photometry







Example	:WSD-GSL:	10W27-XXK		
WSD	GSL	10W	27	XXK
Conmpany	Product	Power	Voltage	Color Temp
	GSL	10W(100W)	27	40K(4000K)
WISDOM	Gas Station		AC100-277V	50K(5000K)±500K
	Canopy			